STATISTICS Past papers Worked by: Anas Khraim



		Dist. 8 .
Th East		
PLA STREET		100.00
		1000
		Contraction of
		1011L

COMPUTE INTERPRET

First Exam Past Papers

Chapter 1:

Q1:

In a distribution of 160 values with a mean of 72, at least 120 fall within the interval (67,77). Approximately the percentage of values that should fall in the interval (64.5, 79.5) is:

- a) 75%
- b) 93.75%
- c) 88.88%
- d) 96%
- e) 55.55%

Ans: C

Q2:

Suppose each employee in the company receives a \$3000 raise for the next year (each employee's salary is increased by \$3000). The standard deviation of the salaries for the employees will:

- a) be multiplied by \$3000
- b) increase by \$3000
- c) be unchanged
- d) increase by $\sqrt{3000}$
- e) be multiplied by $=3000^{2}$

Ans: C

Q3:

A set of data has the following five number summary:

Min	First quartile	Median	Third quartile	Max
17	37	40	49	90

Which of the following contains all the outliers in the distribution?

- a) 83,85,90,95
- b) 17,78,80,85,90
- c) 64,80,85
- d) 2,3,85,90
- e) 0,80,84,89

Ans: B

Q4:

For the following grouped frequency distribution:

Class	0-5	6-11	12-17	18-23
Frequency	2	8	7	3

The number of observations that lie bellow 21.5 is

- a) 19
- b) 8
- c) 6
- d) 14
- e) 10

Ans: A

Q5:

Which of the following are true statements?

- I. The variance is the square root of the standard deviation.
- II. The standard deviation is zero only when all values are the same.
- III. The standard deviation is strongly affected by outliers.
 - a) I and II
 - b) I and III
 - c) I, II and III
 - d) II and III
 - e) None of the above gives the complete set of true responses.


Ans: D

Q6:

If the heights of students has a symmetric distribution about the median Q2=170 cm. And the lower quartile Q1=155cm, then the inerquartile range, IQR=

- a) 30
- b) 15
- c) 185
- d) 75
- e) 50

Ans: A



Above is the histogram of the gold medal winning high jumps for the Olympic Games. The 95th percentile of the histogram is approximately:

- a) 75 inches
- b) 81.25 inches
- c) 92.5 inches
- d) 82.5 inches
- e) 85 inches

Ans: C

Q8:

If the frequency curve of a set data has a bell-shape with mean 200 and variance 100, then the percentage of observations that lies in the interval (170,190) is approximately equals to:

- a) 81.5%
- b) 83.5%
- c) 2%
- d) 13.5%
- e) 15.5%

Ans: E

Q9:

A data set produced the five number summary shown below. Ther are no outliers in the data set.

Min	First	Median	Third	Max
	Quartile		Quartile	
22	31.2	44.5	59.8	67

Which of the following conclusions can be drawn from the data?

- I. The mean is less than 44.5
- II. Approximately 75% of the scores are bellow 59.8
- III. Approximately 50% of the scores lie between 31.2 and 59.8
 - a) I only
 - b) II only
 - c) III only
 - d) I and III only
 - e) II and III only

Ans: E

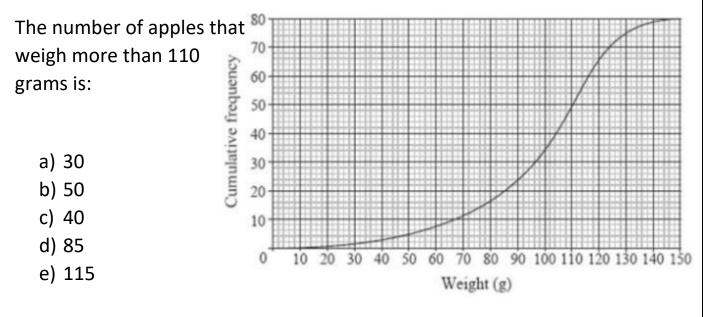
Q10:

there are three children in a room, ages five, six and seven. If the sixyear-old child enters the room, then:

- **a)** The mean age will stay the same but the variance will increase.
- **b)** The mean age and the variance will stay the same.
- c) The mean age will stay the same but the variance will decrease.
- d) The mean age and variance will increase.
- e) The mean age and variance will decrease.

Q11:

The cumulative frequency graph below represents the weight in grams of 80 apples picked from a particular tree





Q12:

From January to September, the mean number of car accidents per month was 630. From October to December, the mean was 810 accidents per month.

The mean number of car accidents per month the whole year was:

- a) 720
- b) 675
- c) 690
- d) 810
- e) 630

Ans: B

Q13:

In a factory producing glasses, the weights of glasses are known to have a mean of 160 grams. It is also known that the interquartile range of the weights of glasses is 26 grams. Assuming the weights of glasses to be normally distributed, then the standard deviation of the weights of glasses equals:

- a) 17.9
- b) 26.9
- c) 24.9
- d) 20.9
- e) 19.4

Ans: E

Chapter 2:

Q1:

the probability distribution of a discrete random variable X is defined by

$$P(X=x) = c x (4-x), x = 1, 2, 3, 4.$$

The value of c =

- a) 0.1
- b) 5
- c) 0.5
- d) 0.01
- e) 0.05

Ans: A

Q2:

in a class of 20 students, 12 study Biology, 15 study History and 2 students study neither Biology nor History.

Given that a randomly selected student studies Biology, the probability that this student also studies History equals:

- a) 0.25
- b) 0.75
- c) 0.60
- d) 0.10
- e) 0.80

Ans: B

Q3:

The random variable Y is such that E(2 Y + 3) = 6 and Var(2 - 3Y) = 11. $E(Y^2) =$

- a) 47
- b) $\frac{125}{36}$
- , 36 c) 15
- C) 15
- d) 147
- e) $\frac{1213}{324}$

Ans: B

Q4:

Let A and B be 2 events such that P(A) = 0.2 and P(B) = 0.4 and $P(A \cup B) = 0.5$. then the value of $P(B \mid A) =$

a)
$$\frac{1}{3}$$

b) 0.5
c) $\frac{1}{6}$
d) $\frac{2}{3}$
e) 0.25

Ans: B

Q5:

A corona virus is spreading through a city. A vaccination is available to protect against the virus. If a person has had the vaccination, the probability of catching the virus is 0.1; without the vaccination, the probability is 0.3. The probability of randomly selected person catching the virus is 0.24.

The probability that a randomly chosen person has been vaccinated is:

- a) 0.55
- b) 0
- c) 0.40
- d) 0.30
- e) 0.045

Ans: D

Q6:

A bag contains 5 red and *n* green balls.

Two balls are chosen without replacement from this bag. If the probability that two red balls are chosen is $\frac{5}{18}$, then n =

- a) 6
- b) 5
- c) 4
- d) 13
- e) 2

Ans: C

Q7:

A biased coin is weighted such that the probability of obtaining a head is $\frac{4}{7}$. The coin is tossed 6 times and **X** denotes the number of heads observed. The value of the ratio $\frac{P(X=3)}{P(X=2)}$ =

- a) 16 b) 9
- c) $\frac{16}{9}$
- d) $\frac{9}{16}$
- e) 1

Ans: C

Q8:

Jenny goes to school by bus every day. When it is not raining, the probability that the bus is late is $\frac{3}{20}$. when it is raining, the probability that the bus is late is $\frac{7}{20}$. the probability that it rains on particular day is $\frac{9}{20}$. On one particular day the bus was late. The probability that it is raining on that day is:

a) $\frac{21}{32}$ b) $\frac{19}{20}$ c) $\frac{11}{20}$ d) $\frac{1}{20}$ e) $\frac{11}{32}$

Ans: E

Solutions Chapter 1

Q1

 $n = 160, \bar{x} = 72$ $\lim_{k \to \infty} 160, \bar{x} = 72$ $\lim_{k \to \infty} 160, \bar{x} = 72$ $\lim_{k \to \infty} 160, \bar{x} = 75\%$ $\frac{120}{160} = \frac{3}{4} = 75\%$ $\lim_{k \to \infty} 100, \bar{x} = 1, \text{ and if the integration of the integratio$

Q2:

The increasing factor of data here isn't constant therefore, the standard deviation will remain the same as its only affected by multiplication and division.

Q3:

IQR = Q3 - Q1 = 49 - 37 = 12

The upper and lower for outlier's boundary is calculated through (Q1 - 1.5IQR, Q3 + 1.5IQR) = (37 - 18, 49 + 18)= (19,67) كل خارج عن الفترة فهو outlier ومع مراعاة أن الحد الأدنى للبيانات 17 والأقصى 90 يمكن استبعاد a لوجود 95 التي هي تكبر الحد الأقصى وc لعدم وجود outlier فيها أساسا و bر b لنفس سبب a

Q4:

من صياغة السوال فلعدد 21.5 هو الpercentile للسبة معينة فسنقوم بالعملية
العكسية...وملاحظة أن 21.5 تقع بين الفترتين الأخيرتين

$$C. f_1 \frac{kn}{100} C. f_2 = 17 \frac{20k}{100} 20$$

 $Urb_1 P_k Urb_2 = 17.5 21.5 23.5$
 $\frac{20-17}{\frac{k}{5}-17} = \frac{23.5-17.5}{21.5-17.5} => k = 95$
 $\frac{k}{5} - 17$ الأعداد وتحته 95% من الأعداد وتحته 95% من
البيانات
 $\frac{95}{100} * 20 = 19$

Q5:

The first statement is **false** as the standard deviation IS equal to the square root of the variance not the other way around

Let's experiment with the second statement and assume s = 0

$$s = \sqrt{\frac{\sum (x_i - \bar{x})^2}{n-1}} = 0 => x_i - \bar{x} MUST = 0, x_i = \bar{x}$$

Thus for every x_i it must be equal to the mean therefore identical

For the third statement, to put it simply since the existence of outliers mean skewing the distribution curve leading to ultimately affecting the mean value (Skewing to the left or right can be used as proof for my explanation), and since

we use the mean to calculate standard deviation, the latter, must be affected!

Thus, the second and third statements are true.


Q6:

Because of the given symmetric distribution...

 $Q3 - Q2 = Q2 - Q1 \rightarrow 170 - 155 = 155 - Q1 ...Q1 = 140$ IQR = Q3 - Q1 = 170 - 140 = 30

Q7:


نحسب المتوسط لكل فترة ونصنع جدول ثالي كالتالي مع معاملة المحور الصادي على إنها frequency عادية



Q8:

 $s = \sqrt{s^2} = \sqrt{100} = 10$

يما إن الغررة (190, 170)المتوسط يقبع خارجها ونلاحظ أنها على الصورة (x - 3s, x - s) فسنلجاً ل.ل Empirical rule ومن خلال المنحنيات التالية



فإن الفترة المحصورة بين \overline{x} -3 و \overline{x} هي ناتج طرح نسبهما الموضحة $P_{16} - P_{0.5} = 0.16 - 0.05 = 15.5\%$

Q9:

To determine the distribution shape we must compare The difference between Q3,Q2 and Q2,Q1

Q3 - Q2 = 59.8 - 44.5 = 15.3

Q2 - Q1 = 44.5 - 31.2 = 13.3

:: Q3 - Q2 > Q2 - Q1

: The distirbution is skewed to the right

Thus Mode < Q2 < Mean , therefore \overline{x} > 44.5 , thus, first statement is false

Because of 59.8 being Q3 second statement is true

Q3,Q1 represent the 75%, 25% of the data respectively and since IQR is the difference between them, thus an interval (Q3,Q1) would have 50% of data laying in it.

Q10:

$$\bar{x} = \frac{5+6+7}{3} = 6$$
, $S^2 = \frac{\sum x^2}{n-1} - \frac{(\sum x)^2}{n(n-1)} = \frac{110}{2} - \frac{324}{6} = 1$
 $|e^{Y}|_{nicouv}$ are used if and of the product index in the product index index in the product index index in the product index in t

Q12:

$$\begin{split} f(S^{n} \neg P_{n_{0}}) &= 0, \\ f(f(\gamma \neg P_{n_{0}}) = 0, \\ f(f(\gamma \neg P_{n_{0}}) = 0, \\ f(f(\gamma \neg P_{n_{0}}) = 0, \\ f(\gamma \neg P_{n_{0}}$$

Solutions Chapter 2:

Q7:

$$\frac{P(X=3)}{P(X=2)} = \frac{\binom{6}{3} \div \binom{4}{7}^{3} \div \binom{3}{7}^{3}}{\binom{6}{2} \div \binom{4}{7}^{2}} = \boxed{\frac{16}{9}}$$

Q8:

$$P(L | NR) = \frac{3}{20}, P(L | R) = \frac{3}{20}$$

$$P(R) = \frac{4}{20} \implies P(NR) = \frac{11}{20}$$

$$P(R) = \frac{4}{20} \implies P(NR) = \frac{1}{20}$$

$$P(NR | L) = \frac{P(NR | L)}{P(L)} \implies P(NR) = P(NR) = P(NR), P(RR)$$

$$P(L | NR) = \frac{11}{20} + \frac{3}{20} = \frac{0}{0.0725}$$

$$P(LR | LR) = \frac{P(L | R)}{P(R)} \implies P(L | RR) = 0.1575$$

$$P(L) = P(L | R) + P(L | RR) = 0.0125 \pm 0.1575$$

$$P(L) = 0.244$$

$$P(NR | L) = \frac{0.0325}{0.244} = \frac{11}{12}$$